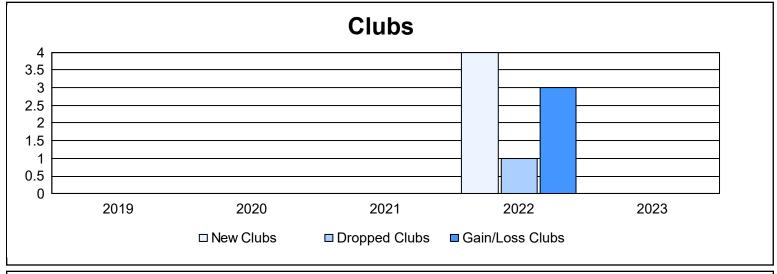
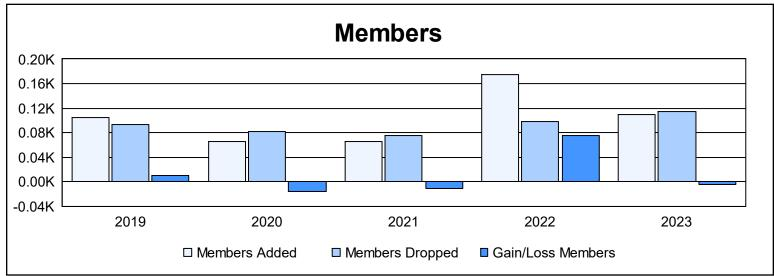
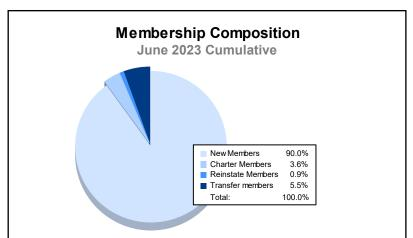
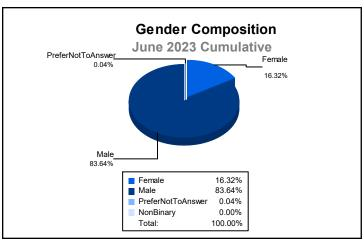
District 111BN As of June 2023 Cumulative

Year	New Clubs	Dropped Clubs	Gain/ Loss Clubs	New Members	Charter Members	Reinstate Members	Transfer Members	Total Member Added	Total Members Dropped	Gain/ Loss Members
2018-2019	0	0	0	89	5	2	8	104	94	10
2019-2020	0	0	0	62	0	0	4	66	82	-16
2020-2021	0	0	0	56	0	3	6	65	76	-11
2021-2022	4	1	3	65	91	0	18	174	98	76
2022-2023	0	0	0	99	4	1	6	110	115	-5
Average	1	0	1	74	20	1	8	104	93	11









MBR0065 Page 2 of 2 5/10/2024 0:27:09PM